



Reach Type Stand-up Model

FRB-9

1.0-3.0 ton

FRB-9 Reach Type Stand-up Model





State of the Art

"Second To None"



Pedal with a presence switch

The right side of the driver's platform incorporates an independent pedal with a presence switch. This ensures you can operate while maintaining a safe and stable posture, as this innovation prevents the right heel from protruding from the compartment.

In addition, reducing the step height to 265 mm* contributes to easier operator entry while maintaining conventionally sized caster wheels.

*1.0t and 1.5t models



 New pedal with presence switch

- Brake pedal (deadman type,releases when depressed)

Glove compartment and flat top panel for documents

Equipped with a glove compartment and a flat top panel that accepts magnets for simplified document storage.



Magnet-compatible flat top panel



Glove compartment

Soft Landing System



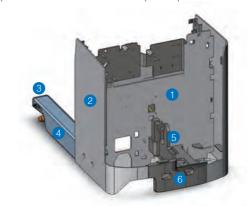
The mast incorporates a soft landing mechanism that reduces the lowering speed just before the forks contact the ground. This greatly minimizes the shock and impact noise (when unladen).

Load handling and traveling interlock system

Thanks to the interlock system, the display issues a warning when the operator is out of the compartment or not in the correct position for traveling or hydraulic operations. In addition, all operations will be suspended even if the key switch is turned on while any lever is activated.

Rigid frame for greater durability

The monocoque frame has been introduced to increase durability and enhance strength with a cast iron rear bumper which also ensures ample impact resistance.



- 1 Main plate 2 Side frame
- 3 Cast steel cover for load wheel4 Straddle leg5 Reinforced link support
- 6 Cast iron rear bumper

Operator friendly steering wheel and levers



The steering wheel and the levers are oriented to ensure the comfortable posture during operation.

Operator friendly steering wheel and levers

The steering wheel and the levers are oriented to ensure the comfortable posture during operation.





Steering wheel

Leve

Large waist pad for reduced operator fatigue



The enlarged waist pad features soft touch materials and helps the operator maintain posture.

Waist pad

Antiroll back system

After temporarily stopping on an incline and releasing the brake, you will descend only at very slow speed until you apply the accelerator and easily continue on your way.





Maintains speed of about 1 km/h if you release the brakes with the accelerator off ("Anti-rollback" feature).

Downhill slope



Maintains a constant safe speed (by suppressing acceleration on slope descent).

(Travel backward when laden.)

(Travel backward when laden.)

Note: Deadman-type brakes are applied when the pedal is released.

03

The eco-friendly performance of FRB-9 Series has evolved

Eco & Advanced

This vehicle features innovations such as the Eco Switch and customizable operation feeling. Simply switch the mode to vary between powerful operation and eco mode. Thanks to this ability to accommodate varying work environments. FRB-9 Series offers expanded potential.

The Eco Switch contributes to increased energy-efficiency

In addition to P (Powerful), N (Normal) and C (Customize) modes, FRB-9 Series features Eco Setting. In Eco Mode, daily electricity consumption is cut by 15% by controlling maximum performance such as travel speed and lift speed. Use the Eco Switch to reduce your ongoing electricity consumption when maximum performance is not required.



Eco Switch

Understand vehicle status at a glance

All information is displayed for easy understanding: remaining battery power, travel speed, hour meter, turtle mode icon. This allows for easy management of vehicle status. Moreover, the display can be inverted to match personal preferences or the work environment.



Negative display (Normal)



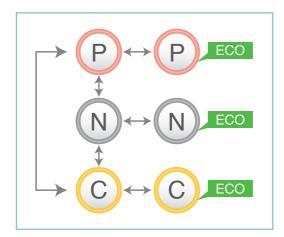
Easy-to-read display

The transmissive LCD exhibits clear contrast that makes it easier to read and less likely to be affected by sunlight when used outdoors. What's more, the text is larger and the full dot display makes the on-screen information more legible.



Easily switch from the standard modes to Eco Mode

Depending on the work environment, the operator can directly switch to Eco Mode from any of the three operation modes: P (Powerful), N (Normal) and C (Customize).



Auto power-off system

This system automatically conducts to shut off the main power to save the battery power when the truck is not operated more than 15 minutes even if the main key switch is "ON". The hour recording meter of operation also halts to automatically record the actual operation time for management supervision on the truck operation.



Operation characteristics customizing system

It provides flexibility in setting the operation characteristics to match the operator's skill

Through adjustments to the acceleration force, response, and accelerator lever characteristics, the vehicle's response to travel and hydraulic inputs can be adjusted in many ways to accommodate specific usage requirements and the operator's skill.

Because adjustments are made through the management screen, the user or service technician can quickly adjust vehicle response settings.

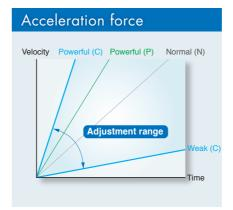


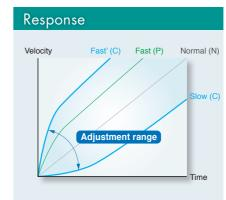
Accelerator lever characteristics Travel: 16 levels Lift / Reach: 9 levels Response Travel: 16 levels

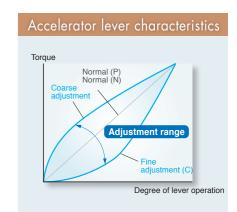
Acceleration force

Travel: 16 levels

Lift / Reach: 9 levels



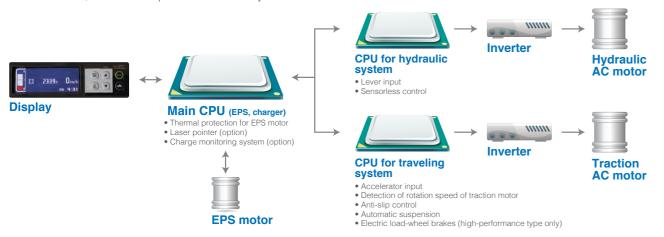






Central Management System

Two CPUs process the traveling system and hydraulic system independently. Another main CPU manages all other information. The main CPU is connected to the display and handles all operation settings, function settings and indicator settings. The result is comfortable, stress-free operation in a variety of environments.



Improved vehicle stability in turns and hydraulic operations

Sensors detect the status of the travel and hydraulic operation. Depending on the situation, the automatic suspension can lock the control linkage, thus stabilizing the vehicle in turns and hydraulic operations.

- In turns: Reduces compression of the rear wheel suspension and lifting of the load wheel, thus reducing tilting of the vehicle.
- In hydraulic operations: Reduces vehicle tilting to the left and right and forward tilting as a result of lift or reach operations.



New control linkage


The automatic suspension enhances safety in tight turns and during rapid acceleration and braking, locking the caster wheel according to the vehicle status.



Anti-slipping control

This feature automatically limits power when tire slippage is detected during travel. It ensures the optimal driving force is consistently applied to maintain smooth operation.

· Comparison of starts on a wet surface





7

Standard mast type

1.2t



High mast type 4-m 1.2t Long wheelbase





Standard mast type

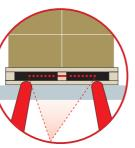


Option

Laser Beam Positioning Unit

The red color laser beam clearly indicates the position of fork pockets of the pallet, allowing even untrained operators easily conduct pallet handling operations.





Password Entry System



For security to prevent misuses of trucks by unauthorized operators, FRB-9 Series is equipped with this new system, whereby operators have to input their individual code numbers to relase the lock before start up the truck.

Load Meter

The multi-display instantly shows the weight of the load. This convenient function makes it easy to avoid overloading and underloading. The tare weight setting easily allows the operator to deduct the weight of packaging and pallets.

(This function is NOT for commercial use.)

Semi-Cold-storage Specification

Capable of indoor/outdoor operation in refrigerator-freezer temperatures of -35°C.



Fully Cold-storage Specification

Capable of long hours of operation in refrigerator-freezer temperatures of -35°C, as well as indoor/outdoor operation at -55°C. -35°C -55°C





- UniCarriers Corporation retains the right to change these products and specifications without incurring any obligation relating to such changes.
 These products and specifications are subject to change without notice.
 Photos and illustrations may slightly differ from the actual trucks.
 Photos and illustrations may or may not include optional equipment and accessories.
 Features and specifications may vary depending on markets.
 Produced in ISO certified factory.

